Dedicated to sustaining all life.

# Financial Summary for the 1<sup>st</sup> Quarter of Fiscal Year 2021



August 3, 2021

# **Income Statement Summary**

(Co	onsolidated]			(in JPY bn)
		FY2020 Apr-Jun	FY2021 Apr-Jun	Change
1	Ordinary Income	289.7	342.8	53.0
2	Interest Income	235.7	115.2	(120.4)
3	<interest and="" dividends="" on="" securities=""></interest>	204.4	88.3	(116.0)
4	<interest and="" bills="" discounted="" loans="" on=""></interest>	27.2	23.2	(4.0)
5	Ordinary Expenses	256.9	281.8	24.8
6	Interest Expenses	190.1	127.5	(62.5)
7	<expenses from="" funding="" members="" on=""></expenses>	77.7	72.6	(5.0)
8	General and Administrative Expenses	35.8	36.5	0.7
9	Ordinary Profits	32.8	61.0	28.1
10	Income before Income Taxes	32.6	60.9	28.2

30.8

47.1

[Non-consolidated]	
--------------------	--

(Note) Negative numbers for credit-related expenses indicate reversals

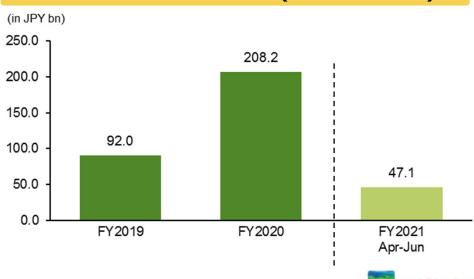
11 Profit Attributable to Owners of Parent

		FY2020 Apr-Jun	FY2021 Apr-Jun	Change
12	Ordinary Profits	40.8	59.9	19.0
13	Net Income	39.8	47.9	8.1
	[Reference (Non-consolidated)]			
14	Net Gains/Losses on Sales of Securities	5.0	28.9	23.9
15	Credit Costs (Note)	6.4	(5.9)	(12.4)
16	Write-off of Securities	0.6	1.9	1.2

# **Ordinary Profits over Time (Consolidated)**



# **Net Income over Time (Consolidated)**



16.2

(in JPY bn)

# **Balance Sheet Summary**

[Consolidated]	(in JPY bn)
----------------	-------------

		Mar 2021	Jun 2021	Change
1	Loans and Bills Discounted	22,102.5	21,810.9	(291.6)
2	Securities	48,093.8	47,218.0	(875.8)
3	Money Held in Trust	10,638.5	10,444.1	(194.4)
4	Cash and Due from Banks	20,066.9	20,372.0	305.0
5	Others	6,745.8	8,473.0	1,727.1
6	Total Assets	107,647.8	108,318.1	670.3
7	Deposits (Note)	66,529.9	67,743.1	1,213.2
8	Debentures	355.4	325.6	(29.7)
9	Payables under Repurchase Agreements	17,073.9	16,994.7	(79.1)
10	Others	15,732.9	15,154.9	(577.9)
11	Total Liabilities	99,692.2	100,218.5	526.3
12	Total Net Assets	7,955.5	8,099.6	144.0

(Note) Deposits include deposits and entrusted funds (the majority are short-term funds received from members) for accounting purpose.

#### [Non-consolidated]

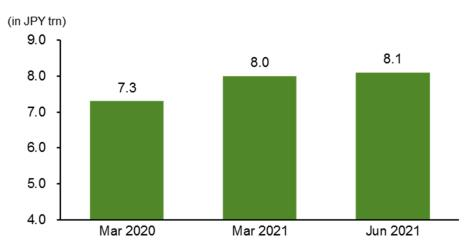
(in JPY bn)

		Mar 2021	Jun 2021	Change
13	Total Assets	105,238.1	105,817.8	579.7
14	Total Liabilities	97,412.0	97,855.3	443.3
15	Total Net Assets	7,826.0	7,962.4	136.4
16	Gains/Losses on Revaluation of Securities	2,683.9	2,979.6	295.7

## **Total Assets over Time (Consolidated)**



## **Net Assets over Time (Consolidated)**



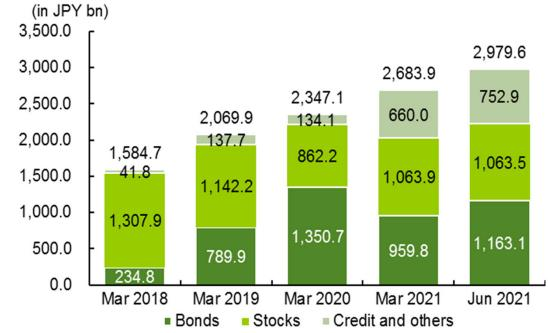


# Market Investment Portfolio (Non-consolidated)

#### Market Investment Portfolio over Time

#### (in JPY trn) 70.0 65.4 62.2 60.7 60.5 58.6 60.0 23.6 21.6 19.0 50.0 21.7 20.3 40.0 3.5 3.7 3.2 2.9 2.7 30.0 20.0 38.1 38.1 37.4 36.1 35.7 10.0 0.0 Mar 2018 Mar 2021 Jun 2021 Mar 2019 Mar 2020 ■ Bonds ■ Stocks ■ Credit and others

## **Net Unrealized Gains and Losses over Time**



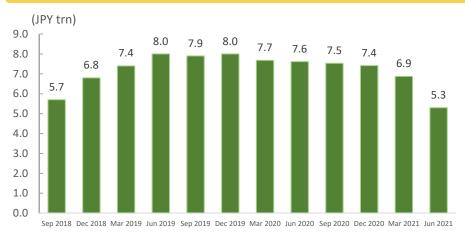


# **Appendix**

# Bank's Investment in CLOs

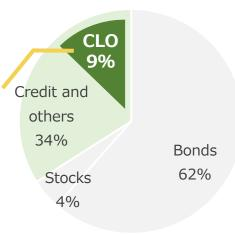
 The Bank applies a consistent approach to robust due diligence and disciplined risk management in CLO investments

## **Bank's CLO Holdings over Time**



## **Market Investment Portfolio**

- 9% of investment portfolio
- Only triple-A rated and held-to-maturity securities



## **Due Diligence and Risk Management**

**Investment Guidelines** 

- Solely on the most senior, triple-A rated tranche
- Strict requirements on stipulations and underlying assets
- Bank-original, rigorous stress-test scenarios

Investment Process

 Credit review process on each transaction by the Credit Risk Management Division in addition to the analysis by the investment team

**Managers** 

 Collateral managers only with good trackrecords and disciplined investment style

**Monitoring** 

- Periodical review on the compliance status of tests and underlying asset quality
- Frequent communication with the managers



# **Disclaimer**

• The information contained herein is quoted from public sources etc., and accuracy and reliability of such information is neither guaranteed nor warranted. We do not assume any responsibility for losses incurred directly or indirectly from the use of this information.

• This presentation material contains forward-looking statements regarding the Bank's forecasts, plans, and objectives. Such forward-looking statements inherently involve risks and uncertainties, because they are related to events and circumstances that may or may not arise in the future. The future performance, results of operations, and financial condition of the Bank may be materially different from the information expressed or implied by such forward-looking statements.

 This presentation does not constitute an offer or solicitation of an offer, an invitation to subscribe for or purchase any securities.