Dedicated to sustaining all life.

Financial Summary for the 1st Quarter of Fiscal Year 2019



August 6, 2019

Income Statement Summary

[Cc	onsolidated]			(in JPY bn)
		FY2018 Apr-Jun	FY2019 Apr-Jun	Change
1	Ordinary Income	498.6	454.8	(43.8)
2	Interest Income	365.9	349.2	(16.7)
3	<pre><interests dividends="" from="" on="" securities=""></interests></pre>	336.4	309.6	(26.7)
4	<interests loans="" on=""></interests>	25.1	31.4	6.2
5	Ordinary Expenses	388.2	378.4	(9.7)
6	Interest Expenses	294.0	317.8	23.8
7	<expenses from="" funding="" members="" on=""></expenses>	85.3	83.5	(1.7)
8	General and Administrative Expenses	37.4	37.5	0.0
9	Ordinary Profits	110.3	76.3	(34.0)
10	Income before Income Taxes	110.2	78.0	(32.1)
11	Net Income	81.6	59.8	(21.8)

[Non-consolidated]	(in JPY bn)
--------------------	-------------

-	-			
		FY2018 Apr-Jun	FY2019 Apr-Jun	Change
12	Ordinary Profits	111.4	77.0	(34.3)
13	Net Income	83.9	61.8	(22.0)
	[Reference (Non-consolidated)]			
14	Net Gains/Losses on Sale of Securities	25.6	19.8	(5.7)
15	Credit-related Expenses (Note)	(0.8)	2.4	3.2
16	Disposal of Securities	0.0	0.1	0.1

(Note) Negative numbers for credit-related expenses indicate reversals

Ordinary Profits over Time (Consolidated)



Net Income over Time (Consolidated)



Balance Sheet Summary

[Consolidated]	(in JPY bn)
----------------	-------------

		Mar 2019	Jun 2019	Change
1	Loans and Bills Discounted	18,613.0	18,659.7	46.6
2	Securities	55,658.7	55,177.9	(480.8)
3	Money Held in Trust	8,667.3	7,621.0	(1,046.3)
4	Cash and Due from Banks	18,941.6	21,626.9	2,685.2
5	Others	4,073.1	5,531.0	1,457.9
6	Total Assets	105,953.9	108,616.5	2,662.6
7	Deposits (Note)	67,845.1	69,744.0	1,898.8
8	Debentures	1,254.2	1,118.8	(135.4)
9	Payables under Repurchase Agreements	15,111.2	14,795.3	(315.9)
10	Others	14,269.9	15,355.2	1,085.2
11	Total Liabilities	98,480.6	101,013.4	2,532.7
12	Total Net Assets	7,473.2	7,603.1	129.8

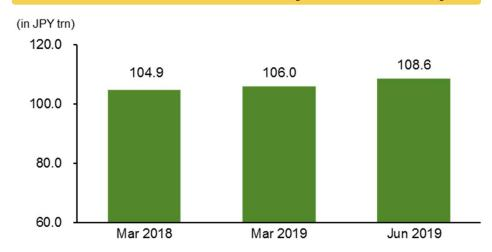
(Note) Deposits include deposits and entrusted funds (the majority are short-term funds received from members) for accounting purpose.

[Non-consolidated]

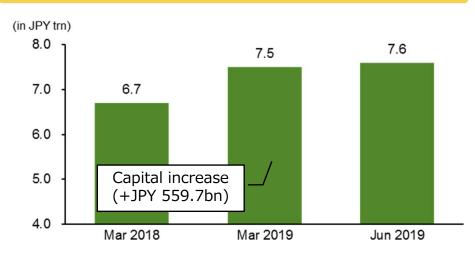
(in JPY bn)

		Mar 2019	Jun 2019	Change
13	Total Assets	104,176.8	106,833.3	2,656.5
14	Total Liabilities	96,794.9	99,318.1	2,523.2
15	Total Net Assets	7,381.8	7,515.1	133.3
16	Gains/Losses on Revaluation of Securities	2,069.9	2,491.7	421.7

Total Assets over Time (Consolidated)



Net Assets over Time (Consolidated)

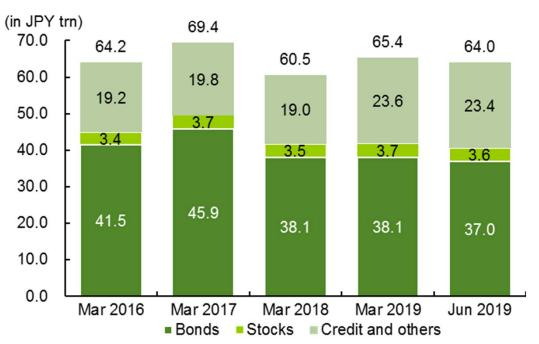


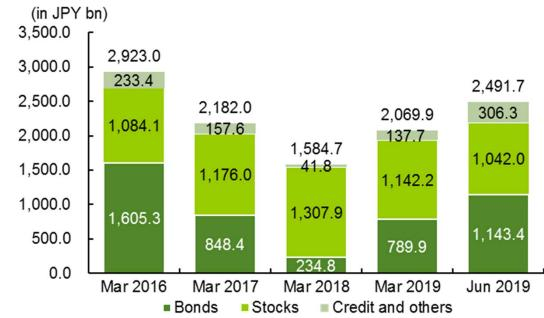


Market Investment Portfolio (Non-consolidated)

Market Investment Portfolio over Time

Net Unrealized Gains and Losses over Time





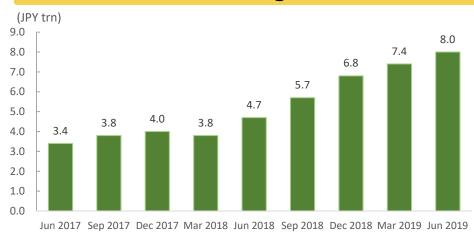


Appendix

Bank's Investment in CLOs

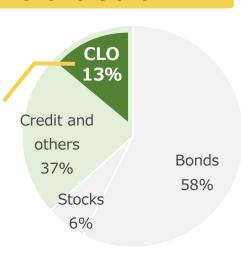
 The Bank applies a consistent approach to robust due diligence and disciplined risk management in CLO investments

Bank's CLO Holdings over Time



Market Investment Portfolio

- 13% of investment portfolio
- Only triple-A rated and held-to-maturity securities



Due Diligence and Risk Management

Investment Guidelines

- Solely on the most senior, triple-A rated tranche
- Strict requirements on stipulations and underlying assets
- Bank-original, rigorous stress-test scenarios

Investment Process

 Credit review process on each transaction by the Credit Risk Management Division in addition to the analysis by the investment team

Managers

 Collateral managers only with good trackrecords and disciplined investment style

Monitoring

- Periodical review on the compliance status of tests and underlying asset quality
- Frequent communication with the managers



Disclaimer

• The information contained herein is quoted from public sources etc., and accuracy and reliability of such information is neither guaranteed nor warranted. We do not assume any responsibility for losses incurred directly or indirectly from the use of this information.

• This presentation material contains forward-looking statements regarding the Bank's forecasts, plans, and objectives. Such forward-looking statements inherently involve risks and uncertainties, because they are related to events and circumstances that may or may not arise in the future. The future performance, results of operations, and financial condition of the Bank may be materially different from the information expressed or implied by such forward-looking statements.

 This presentation does not constitute an offer or solicitation of an offer, an invitation to subscribe for or purchase any securities.