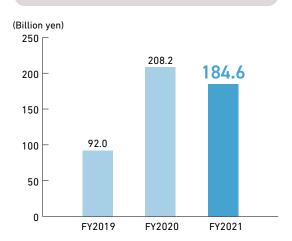
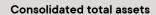
Financial Highlights









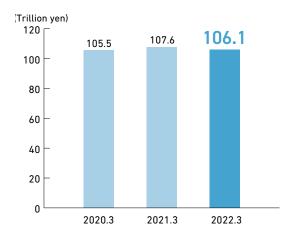
FY2020

FY2021

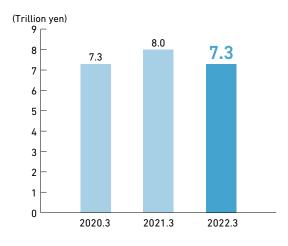
FY2019

100

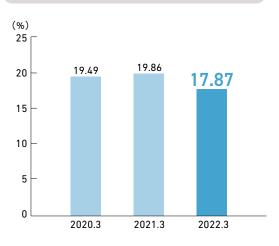
50



Consolidated net assets



Consolidated common equity Tier 1 capital ratio

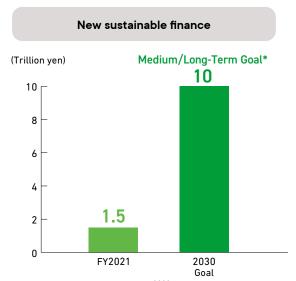


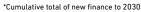
Ratings

	Long-term debt	Short-term debt
S&P	Α	A-1
Moody's	A1	P-1


(As of March 31, 2022)

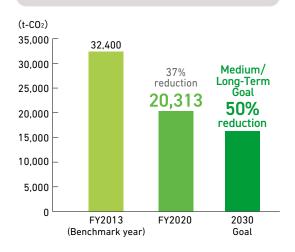
Non-financial Highlights



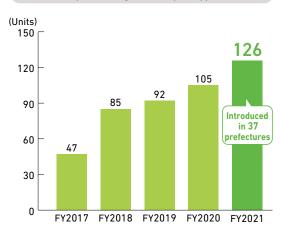


Financing for coal-fired thermal power plant projects (Billion yen) 33.9 350 29.4 300 250 19.5 200 150 9.3 100 **Prospect** 50 0 0 2022.3 2025.3 2030.3 2035.3 2040.3

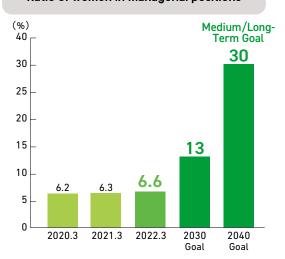




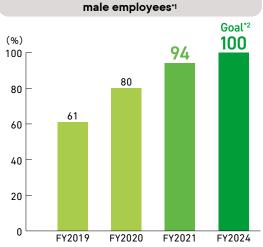
Number of JA Bank mobile branches introduced (Financing for everybody)



Ratio of women in managerial positions



Rate of parental leave taken by



^{*1} Calculated by dividing the number of male employees who took parental leave by that of male employees whose spouses gave birth to children.

^{*2} The goal is that the rate of male employees who take parental leave when their spouses give birth to children will be 100%. (Cases where such leave continues to the following fiscal year are included.)